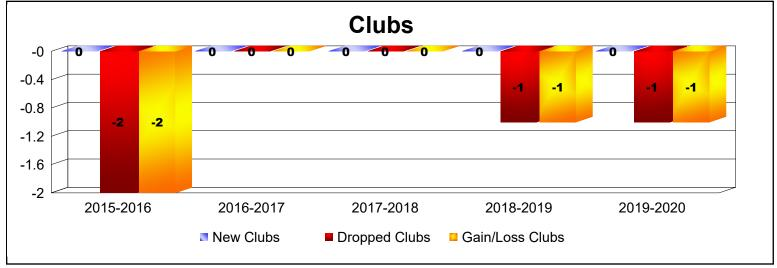
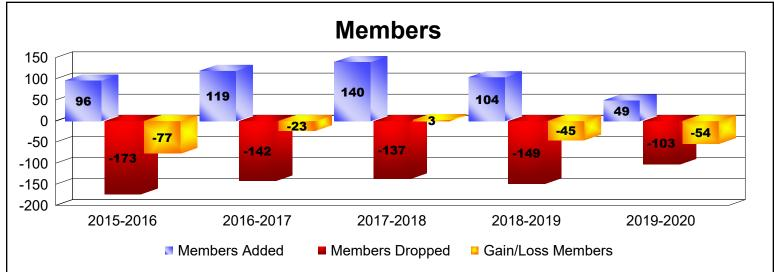
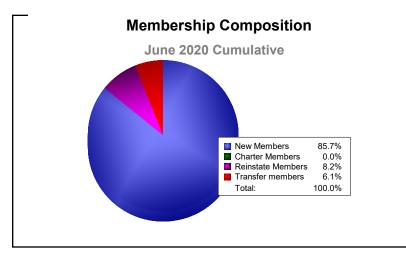
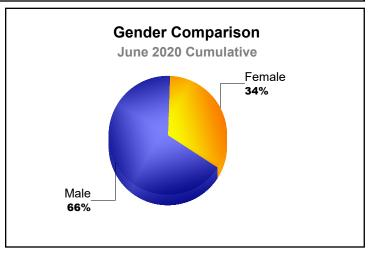
District 11 E1 As of June 2020 Cumulative

Year	New Clubs	Dropped Clubs	Gain/ Loss Clubs	New Members	Charter Members	Reinstate Members	Transfer Members	Total Member Added	Total Members Dropped	Gain/ Loss Members
2015-2016	0	-2	-2	86	3	6	1	96	-173	-77
2016-2017	0	0	0	109	0	6	4	119	-142	-23
2017-2018	0	0	0	125	0	9	6	140	-137	3
2018-2019	0	-1	-1	81	5	3	15	104	-149	-45
2019-2020	0	-1	-1	42	0	4	3	49	-103	-54
Average	0	-1	-1	89	2	6	6	102	-141	-39









MBR0065 Page 1 of 1 7/7/2020 3:39:11AM